

The Yokohama Nursery Co.,Ltd.

We, all members in Global Sales of The Yokohama Nursery Co., Ltd. will do our best to develop, produce and deliver our bred vegetable seeds which respond to requests from customers in the world.

The Message from Global Sales

Our net melon, bunching onion, carrot and lettuce varieties have been widely cultivated in each main producing area in Japan after years of strenuous efforts. We have broadened our perspective globally and made every effort to meet our customers' demands and expectations in the world in nearly a decade, breeding more suitable varieties for overseas cultivation environment and market and attending international seed business congresses. Today, our vegetables seeds including carrot, bunching onion, and melon etc. are delivered to customers from more than twenty countries in Asia, Europe, and South America. Although the demands vary widely between customers, it is our pleasure as a breeding company that we meet our customers' various demands and expectations faithfully to gain our customers' trust. We have highly-qualified staff capable of communicating in English, Spanish, Portuguese and Chinese, so we are always looking forward to hearing about your demands.



Seed will not perform its 100% purity upon essential factors. Result is dependent upon cultivation conditions, weather and environmental factors. Yokohama Nursery warrants to the extent of the purchase price only, that these seeds conform the description. Yokohama Nursery does not warrant that any seed if the seed is reprocessed. Seed must be stored in cool and low humidity conditions. Seed possibly be treated with a chemical treatment. Do not use for feed or food purposes. Seed shall not be used for research(including but not limited to agronomic comparisons and yield testing), breeding, or molecular or genetic characterization.

MATURITY: <u>Medium</u>

CULTIVATION SEASON: Winter

SHAPE: Semi Cylindrical

LENGTH: 17 to 18 cm (7 in.)

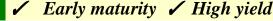
PLANT VIGOR: Strong

EXTERNAL COLOR: **Dark Orange**

Cultivation tips

- ✓ Do not overdo Nitrogen during the beginning of growing stage to avoid excess foliage growth.
- ✓ Reduce 20 to 30% amount of fertilizer for the field when plants become too vigorous.
- ✓ Use of organic fertilizer for better result and avoid stains on the skin.

Strengths & Advantages



XXC-2

MATURITY: <u>Very early</u>

CULTIVATION SEASON: Winter

SHAPE: Cylindrical

LENGTH: 17 to 18 cm (7 in.)

PLANT VIGOR : Strong

EXTERNAL COLOR: **Orange**

Cultivation tips

- ✓ Avoid excess of fertilizer during early stage due to continuous growth characteristics during low temperature.
- ✓ Suitable for both fresh and process use by controlling sowing density.

Strengths & Advantages

✓ Sweet taste ✓ Shiny skin



MATURITY: <u>Late</u>

CULTIVATION SEASON: Summer / Winter

SHAPE : Obtriangular

LENGTH: 16 to 17 cm (6.1 to 6.7 in.)

PLANT VIGOR: Strong

EXTERNAL COLOR: **Orange**

- ✓ Avoid excess of fertilizer for all stages.
- ✓ Wait to harvest until good maturity stage to achieve its maximum taste quality.
- ✓ May need soil covering during root growing stage to avoid green shoulder.







XXC-4

MATURITY: Medium

CULTIVATION SEASON: Winter

SHAPE: Semi Cylindrical 17 to 18 cm (7 in.) LENGTH:

PLANT VIGOR: Medium

EXTERNAL COLOR: Dark red

Cultivation tips

- ✓ Avoid early harvesting due to slow maturity.
- ✓ Sowing at high temperature may cause irregular shoulder shape.
- ✓ Requires regular amount of fertilizer from early stage.



✓ Late bolting ✓ Strong for disease



MATURITY: Early

CULTIVATION SEASON: Summer / Winter

SHAPE: Semi Obtriangular

LENGTH: 16 to 17 cm (6.1 to 6.7 in.)

PLANT VIGOR : Medium

EXTERNAL COLOR: Dark Orange

Cultivation tips

- ✓ May need soil covering during early stage to avoid green shoulder.
- Regular amount of fertilizer is suitable.
- ✓ Avoid early sowing for summer crop cycle.

XXC-6

LENGTH:

18- 21 cm

SHAPE:

Early

Cylindrical

MATURITY:

✓ Summer / Winter variety



XXC-11/12 Summer / Winter variety

LENGTH: 15- 18 ст SHAPE: Chantenay MATURITY: Medium



XXC-13

✓ Strong for disease

17 - 18 cm SHAPE: Cylindrical MATURITY: Medium

LENGTH:

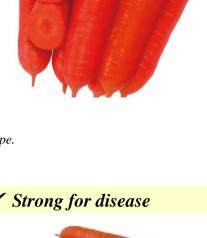


XXC-15

✓ *Good uniformaty* and high yield

LENGTH: 20 - 22 cm SHAPE: Cylindrical MATURITY: Early





✓ Good root mass ✓ Strong vigor

XXB-1

LEAF COLOR: <u>Green</u>

CULTIVATION SEASON: Autumn/Winter

UNIFORMITY $\underline{\textit{Good}}$ BOLTING: Normal

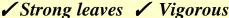
PLANT GROWTH: Strong

ROOT STRENGTH: **Strong**

Cultivation tips

- ✓ Do not push with Nitrogen especially during early stage.
- ✓ Might cause split when excess fertilizer remains at later growing stage.
- ✓ Strong for wet soil condition (Water resistant).

Strengths & Advantages





XXB-2

LEAF COLOR: Green

CULTIVATION SEASON: Autumn/Winter


UNIFORMITY Very Good BOLTING: Normal

PLANT GROWTH: Medium

ROOT STRENGTH: <u>Medium</u>

Cultivation tips

- ✓ Do not push with fertilizer throughout the season.
- ✓ Prepare early soil covering for better plant size..
- ✓ Growth slow down as temperature goes down.



Strengths & Advantages

✓ Short leaves ✓ Strong fatness

XXB-3

LEAF COLOR: Dark Green

CULTIVATION SEASON: Summer/Autumn

UNIFORMITY $\underline{\textit{Better}}$ $\mathsf{BOLTING} \; : \quad \underline{\mathit{Normal}}$

PLANT GROWTH: Medium

ROOT STRENGTH: Medium to Strong

- ✓ Prepare early soil covering to reach good plant length.
- ✓ Prevent excess amount of fertilizer for leaf elongation.
- ✓ Might cause plant tiller as leaching toward high temperature.



XXL-5

LEAF COLOR : <u>Dark Green</u>

EARLINESS: <u>Late</u>

BOLTING : Strong

HEAT TORELANCE: <u>Strong</u>

COLD TORELANCE: <u>Strong</u>

TIPBURN: <u>Strong</u>

Cultivation tips

- ✓ Suitable for both soil and hydroponics cultivation.
- ✓ Widening planting space for warm season cultivation.
- ✓ Using plastic tunnel or sheet cover during low temperature.

Strengths & Advantages

✓ Dark cherry red ✓ Thick leaves



LEAF COLOR: <u>Cherry red</u>

EARLINESS: <u>Late</u>

BOLTING : Strong

HEAT TORELANCE : <u>Strong</u>

COLD TORELANCE : <u>Strong</u>

TIPBURN : <u>Strong</u>

Cultivation tips

- ✓ Suitable for both soil and hydroponics cultivation.
- ✓ May have pale red color during warm season.
- ✓ Takes a couple days longer growing period compare with Handsome Green.

Strengths & Advantages

✓ Good uniformity ✓ Field storage



LEAF COLOR : <u>Dark green</u>

EARLINESS: <u>Late</u>

BOLTING : Strong

HEAT TORELANCE : <u>Strong</u>

COLD TORELANCE : <u>Moderate</u>

TIPBURN : <u>Strong</u>

- ✓ Growing at high temperature may cause bolting and curve vein.
- ✓ Harvest at right growing stage for better eating quality.







XXL-4

LEAF COLOR: Dark green

EARLINESS: **Early**

BOLTING: <u>Very Strong</u>

HEAT TORELANCE: Strong COLD TORELANCE: **Moderate**

TIPBURN: Weak

Cultivation tips

- ✓ Harvest at right growing stage to prevent tipburn.
- ✓ Suitable for warm growing period.



Strengths & Advantages

✓ Good volume ✓ Strong leaves

XXL-11

LEAF COLOR: Dark green

EARLINESS: **Early**

BOLTING : Strong

HEAT TORELANCE: **Strong** COLD TORELANCE: **Moderate** TIPBURN: Weak

Cultivation tips

- ✓ May start heading during dry or low temperature.
- ✓ Not suitable for hydroponics.
- ✓ Harvest at right growing stage to prevent tipburn.



Strengths & Advantages

✓ Good volume ✓ Strong leaves

XXL-12

LEAF COLOR: Cherry red

EARLINESS: **Early**

BOLTING : Strong

HEAT TORELANCE: Strong COLD TORELANCE: **Moderate** TIPBURN: **Moderate**

- ✓ May start heading during dry or low temperature.
- ✓ Not suitable for hydroponics.
- ✓ Harvest at right growing stage to prevent tipburn.



LEAF COLOR: Dark cherry red

EARLINESS: **Early**

BOLTING : <u>Moderate</u>

HEAT TORELANCE: **Strong** COLD TORELANCE: **Moderate** TIPBURN: **Moderate**

Cultivation tips

- ✓ Harvest at right growing stage due to fast growing speed compare to other red leaf varieties.
- ✓ Suitable for warm growing period with good dark red color.



✓ Strong for volting ✓ Good taste




LEAF COLOR: Dark green

EARLINESS: **Early**

BOLTING: Very Strong

HEAT TORELANCE: **Strong** COLD TORELANCE: **Moderate** TIPBURN: Strong

- ✓ Achieve good heading size with minimizing amount of fertilizer.
- ✓ Suitable for warm growing period.
- ✓ Avoid high moisture soil growing.



XXM-29(Spring)

FRESH COLOR: Salmon orange

BRIX: 15 to 16 % MATURITY: 55 to 60 days

FRUIT SHAPE: Round

RIND COLOR Pale green VIGOR: Strong **Cultivation tips**

✓ Keep soil temperature above 17 C(63 F) during transplanting.

- ✓ Target fruits setting above 12th node at temperature above 15 $^{\circ}$ C(59 $^{\circ}$ F).
- ✓ Increase plant spacing as it tend to remain high moisture inside tunnel(Greenhouse).

Strengths & Advantages

XXM-21(Early Summer)

FRESH COLOR: Salmon orange

BRIX: 15 to 16 % MATURITY: 55 to 58 days

FRUIT SHAPE: Round

RIND COLOR Light green VIGOR: **Strong**

Cultivation tips

- ✓ Keep soil temperature above 17 C(63 F) during transplanting.
- ✓ Target fruits setting above 12th node at temperature above 15 $^{\circ}$ C(59 $^{\circ}$ F).
- ✓ Control good ventilated condition and avoid excess number of fruits setting.

Strengths & Advantages

✓ Good taste ✓ Good shelflife

XXM-12(Summer)

FRESH COLOR: Salmon orange

BRIX: 15 to 16 % MATURITY: 53 to 55 days


FRUIT SHAPE: Round

RIND COLOR Pale green

VIGOR: Medium to Strong

- ✓ Keep soil temperature above 17 C(63 F) during transplanting.
- ✓ Target fruits setting above 12th node at temperature above 15 $^{\circ}$ C(59 $^{\circ}$ F).
- ✓ Apply fungicide on the fruits 25 to 30 days after pollination.





✓ Disease tolerance ✓ Good netting

FRESH COLOR: Yellowish green

BRIX: >14%

HEAT TRERANCE: **Medium**

FRUIT SHAPE: Round to oblate

RIND COLOR White VIGOR: **Medium**

Cultivation tips ✓ Keep soil temperature above 17 C(63 F) during transplanting.

- ✓ Target fruits setting above 12th node at temperature above 15 $^{\circ}$ C(59 $^{\circ}$ F).
- ✓ Increase plant spacing as it tend to remain high moisture inside tunnel(Greenhouse).

Strengths & Advantages

✓ Good netting ✓ Good shelf life

XXM-27

FRESH COLOR: Yellowish green

BRIX: >15%

HEAT TRERANCE: Medium FRUIT SHAPE: Round

RIND COLOR Light gray VIGOR: **Medium**

Cultivation tips

- ✓ Keep soil temperature above 17 C(63 F) during transplanting.
- ✓ Target fruits setting above 15th node at temperature above 15 $^{\circ}$ C (59 $^{\circ}$ F).
- ✓ Cover the fruits 35 days after pollination to avoid sunburn.

Strengths & Advantages

✓ Good taste ✓ Good shelflife

XXM-28

FRESH COLOR: Salmon orange

BRIX: *>15%*

HEAT TRERANCE: <u>Medium</u> FRUIT SHAPE: Round

RIND COLOR Light gray VIGOR: Medium

Cultivation tips

- ✓ Keep soil temperature above 17 C(63 F) during transplanting.
- ✓ Target fruits setting above 15th node at temperature above 15 $^{\circ}$ C (59 $^{\circ}$ F).
- ✓ Cover the fruits 35 days after pollination to avoid sunburn.



HR:Fom0,2 / MNSV



HR:Fom0,2


HR:Fom0,2

XXM-1

FRESH COLOR : <u>Yellowish green</u>

RIND COLOR *Light green*

VIGOR : <u>Medium</u>



XXM-2

FRESH COLOR: Salmon orange

RIND COLOR <u>Light green</u>

VIGOR : <u>Medium</u>







夢を植える。未来を育む。Well future together



Head Office

15, Karasawa, Minami-ku, Yokohama City, Kanagwa 232-8587, Japan

TEL . (+81) - 45 - 262 - 7408 FAX . (+81) -45 - 261 - 7495

E-mail kaigai_eigyo@yokohamaueki.co.jp